Client Site Multi-document Download

STEP 1

B

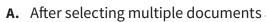
D)

- A. Click My Documents
- **B.** Select the category of document you are looking for. Note: Only Statements, Trade Confirmations, Tax Documents, and CRM2 are available for multiselect download. Manage account statements will be available soon.
- **C.** To select and download all documents from a category, click **All**. To unselect all documents, click None.
- **D.** To select individual documents, click the checkbox on the left of the desired document.
- E. Click Download Selected in the panel that appears. The panel shows the number of documents selected.

Note: Each document type (Statements, Trade Confirmations, Tax Documents) will have its own download panel.

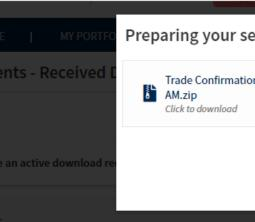
HOME	MY PORTFOLIO	MY DOCUMENTS	MARKE	FINFORMATION	RES	EARCH	MY PROFILE	HELP
My Documents - F	Received Docume	ents						
					Received [ocuments	Upload Documer	nt Upload Histo
Statements								
			(Order results by				
2021	~			Date		~	Descending	
elect: All None								5 documents were
RRSP	1.1079663.4.10799							30/04/202
RRSP	-							31/03/202
Individual F	PESP							31/03/202
								31/03/202
	-							28/02/202

STEP 2



	1K2NCORO - TERRY NO	1K2NCORO - TERRY NOWOSTAWSKY Z						
Trac	le Confirmations							


- **C.** Click **Close** to exit the pop-up at any time to resume browsing the Client Site.



Note: After clicking **Close** you will be returned to the My Documents page and a message with a link to the active download request will be displayed. Click the link to return to the download processing window.

HOME MY PORTFOLIO	MY DOCUMENTS	MARKET INFORMATION	I.	RESEARCH	I	MY PROFILE	I.	HELP
My Documents - Received Docum	ents							
			Rec	eived Documen	ts	Upload Docum	ent	Upload History
() You have an active download request. Ple	ease <u>click here</u> to view resu	lt and download.						
Statements								^
		Order results by						
2023		Order results by Date			~	Descending		
2023 V elect: All None		_			•	Descending	228 da	ocuments were for
		Date			~	Descending	228 de	ocuments were for 30/11/2023

A. After selecting multiple documents and clicking download, a progress bar displays.



B. Click on the text within the pop-up window to access the files once a batch of files has downloaded.

elected docume	nts (2)	MY PROFILE	I
ons 2024-04-25 08-01	100 %		
		pload Docume	nt
	CLOSE		

Note: You can start file downloads on one device and view/process the download on other devices. Downloads are only available for 24 hours after completing the download process. After a file is saved to your local device it is removed from the list of files available for download. Download failures will produce a text file (.txt) within the ZIP file which identifies the error.

Desktop Site V.S. Mobile Site

On the desktop version of the site, up to 100 documents are saved in ZIP files accessible in the Downloads folder on your local drive. Selections exceeding 100 documents will be broken up into multiple ZIP files. The naming convention for the compressed files is <document type>.zip.

